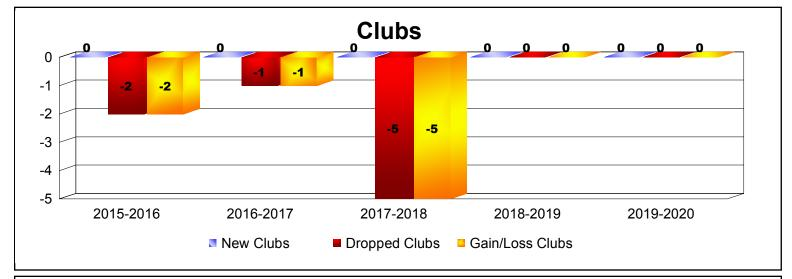
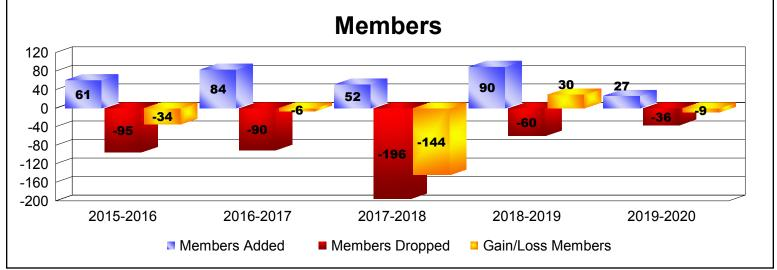
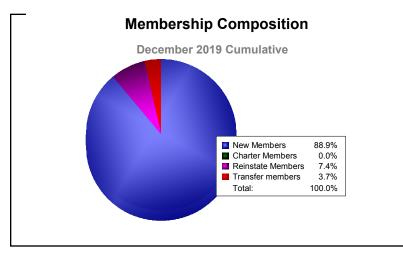
District 8 O

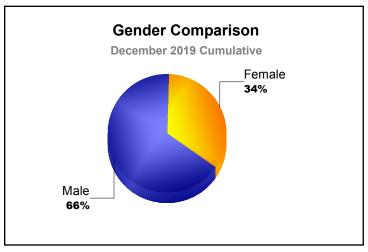
As of December 2019 Cumulative

Year	New Clubs	Dropped Clubs	Gain/ Loss Clubs	New Members	Charter Members	Reinstate Members	Transfer Members	Total Member Added	Total Members Dropped	Gain/ Loss Members
2015-2016	0	-2	-2	53	0	8	0	61	-95	-34
2016-2017	0	-1	-1	76	0	7	1	84	-90	-6
2017-2018	0	-5	-5	50	0	2	0	52	-196	-144
2018-2019	0	0	0	68	0	20	2	90	-60	30
2019-2020	0	0	0	24	0	2	1	27	-36	-9
Average	0	-2	-2	54	0	8	1	63	-95	-33









MBR0065 Page 1 of 1 1/6/2020 4:35:22AM